

### IMPERIAL47 | IMPERIAL75 | IMPERIAL164

**TO LET 3 NEW BUILD HIGH BAY INDUSTRIAL / DISTRIBUTION UNITS 47,025 SQ FT TO 164,305 SQ FT** 



**AVAILABLE FOR OCCUPATION IN Q3 2023** 

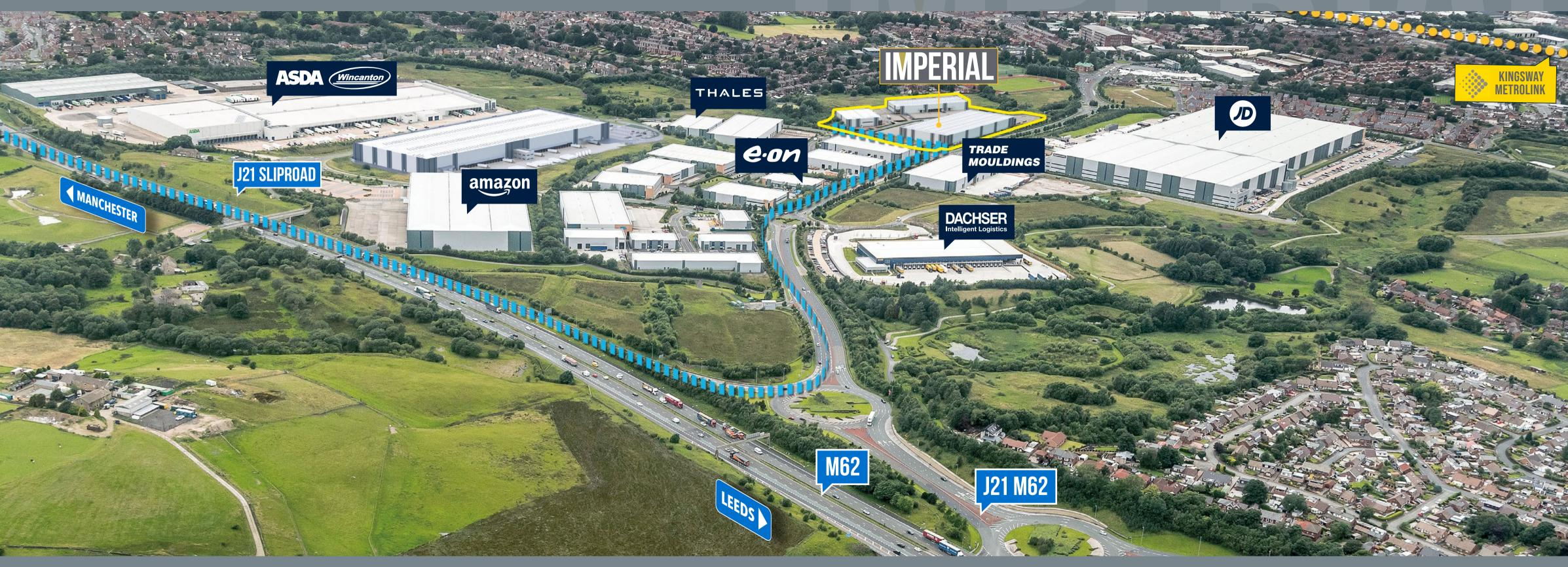


#### DESCRIPTION

IMPERIAL comprises 3 new build high-bay warehouse / industrial units measuring 47,025 sq ft, 75,000 sq ft and 164,305 sq ft. The scheme is located on Kingway Business Park, an established premier industrial park in the North West of England, home to over 16 national and international businesses.

The units have been designed to a high specification (Grade A) and will be available for occupation in Q3 2023.













eon





Takeuchii

THALES

TRADE MOULDINGS





#### **KINGSWAY OCCUPIERS**

Kingsway Business Park is occupied by a diverse range of national and international companies including: manufacturing, distribution, energy and bioscience.



### ACCOMMODATIO **IMPERIAL164**

	SQ FT	SQ M
WAREHOUSE	150,965	14,025
1ST FLOOR OFFICES	6,670	666
2ND FLOOR OFFICES	6,670	666
TOTAL FLOOR AREA	164,305	15,357

## **IMPERIAL75**

	SQ FT	SQ M
WAREHOUSE	69,000	6,410
1ST FLOOR OFFICES	6,000	558
TOTAL FLOOR AREA	75,000	6,968

### IMPERIAL47

	SQ FT	SQ M
WAREHOUSE	42,825	3,978
1ST FLOOR OFFICES	4,200	390
TOTAL FLOOR AREA	47,025	4,368



#### **SPECIFICATION**





DOCK LOADING DOORS

25% PV ROOF Panels

DEDICATED Car Parking



LEVEL ACCESS Loading doors

3-PHASE Power Supply





P

EV CHARGE Points

FENCED SERVICE YARDS



CYCLE Spaces

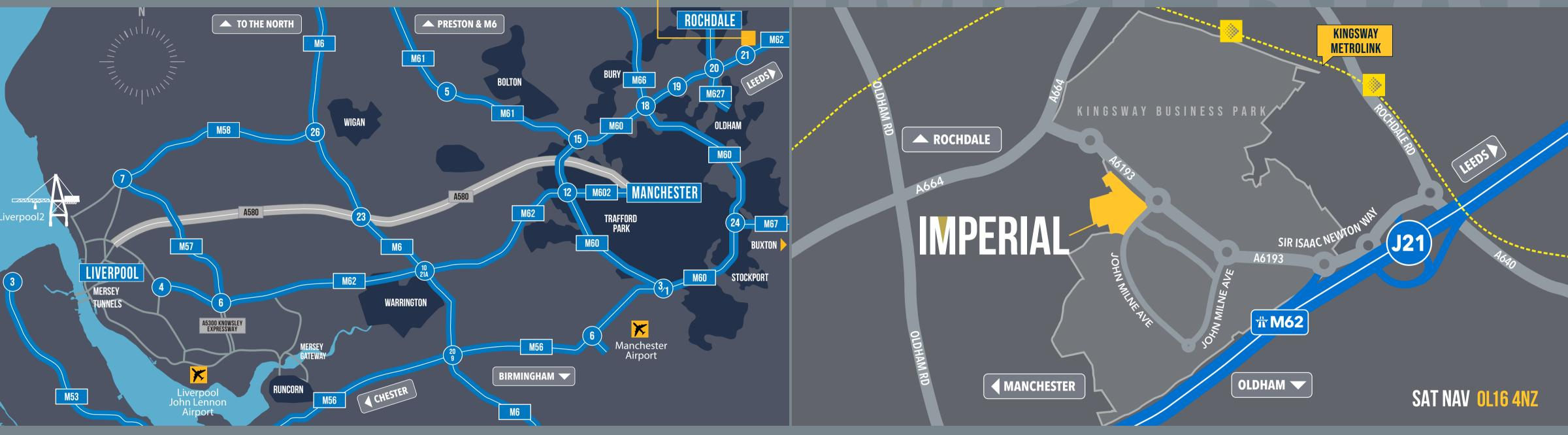


MOTORCYCLE Spaces





# IMPERIAL



#### **DRIVE TIMES**


MANCHESTER	22 MILES	30 MINS	BIRMINGHAM	104 MILES	144 MINS
LEEDS	32 MILES	39 MINS	LONDON	226 MILES	240 MINS
HULL	87 MILES	97 MINS	SOUTHAMPTON	243 MILES	240 MINS
LIVERPOOL	45 MILES	60 MINS	FELIXSTOWE	243 MILES	243 MINS



#### LOCATION

Strategically placed between Manchester and Leeds, at Junction 21 M62, Kingsway Business Park is perfectly placed for manufacturing, logistics, and other commercial operations.

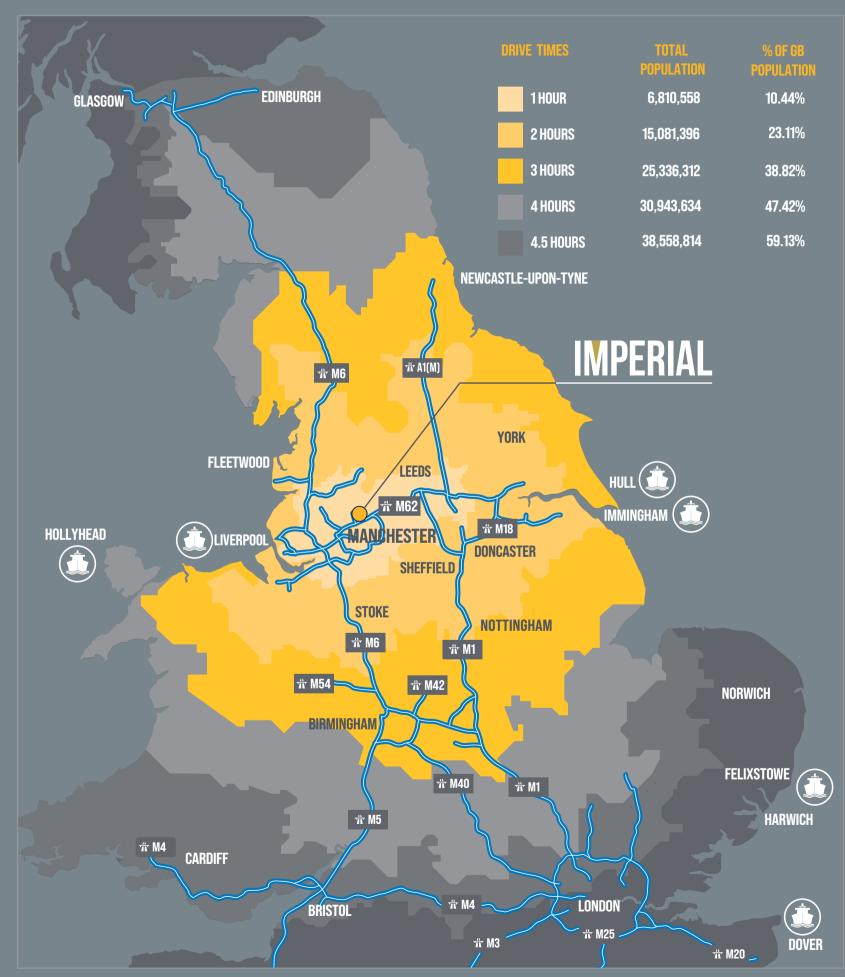
With direct access to the M62 and the M60, M6, M61 M56 and M1 motorways all are within easy reach, Kingsway provides unrivalled access to the rest of the UK. Manchester city centre is just over half an hour's drive away. Leeds can be reached in less than 40 minutes and journeys to Liverpool typically take approximately one hour. Regular Metrolink tram services to Rochdale, Manchester and further afield run from Kingsway's dedicated Metrolink stop.



### DEMOGRAPHICS

#### HGV DRIVE TIMES

#### **DRIVE TIMES BY CAR**





#### **TOTAL POPULATION WITHIN 30 MINUTES**

THE TOTAL POPULATION WITHIN 30 MINUTES DRIVE TIME IS 2,368,626 OF WHICH 1,517,367 (64.1%) ARE OF WORKING AGE HIGHER THAN THE GB AVERAGE OF 63.5%




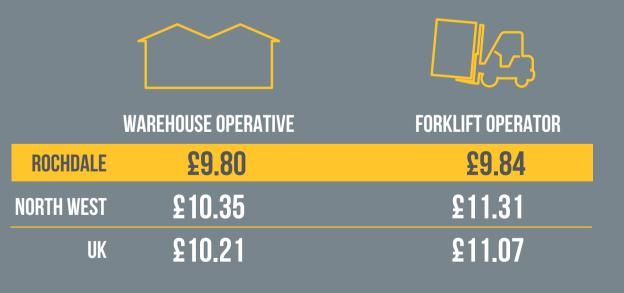
#### UNEMPLOYMENT % (NOMIS)



ROCHDALE HAS THE HIGHEST UNEMPLOYMENT % OF COMPARATIVE LOGISTICS HOTSPOTS CREATING AN EXCELLENT OPPORTUNITY FOR RECRUITMENT

#### **AVERAGE SALARIES FOR WAREHOUSE RELATED ROLES**





**AVERAGE SALARIES FOR WAREHOUSE RELATED ROLES 2021** COMPARING ROCHDALE WITH NEIGHBOURING LOGISTICS HOTSPOTS



## IMPERIAL47 IMPERIAL75 IMPERIAL164

#### TERMS

The units are available on new full repairing and insuring leases. Quoting rents on application with the agents.

#### FOR FURTHER INFORMATION

Please contact the joint agents



james.goode@avisonyoung.com mike.rooney@avisonyoung.com



0161 828 6440 jll.co.uk/property

Richard.Johnson@eu.jll.com Andrew.Pexton@eu.jll.com A development by



**IMPERIALM62.CO.UK** 

Misrepresentation Act 1967. Unfair Contract Terms Act 1977 The Property Misdescriptions Act 1991. These particulars are issued without any responsibility on the part of the agent and are not to be construed as containing any representation or fact upon which any person is entitled to rely. Neither the agents nor any person in their employ has any authority to make or give any representation or warranty whatsoever in relation to the property. October 2022.